

# Be Original.

Digital Full Colour Multifunctional System

# Future-proof the way you work



# smart business partner

#### **Unified Cloud Connection**

You only need to sign in once to connect to multiple cloud services, such as Microsoft Teams, from the MFD. Applications can also be easily downloaded from the cloud. Updates are clearly displayed, so you're always using the latest version of services.

# **Solid Security**

The BP-70C45 has multiple levels of security to keep the device—and your precious data—secure. When booting up, the MFD checks for any anomalies in the BIOS firmware. If it finds a problem, it aborts the startup. If there are other firmware-related issues, the MFD will attempt recovery to protect the system.

#### **Link Mobile Devices**

Mobile devices installed with the Sharpdesk Mobile application can connect directly to the MFD for printing or downloading scanned data. The MFD can also be equipped with AirPrint and the Sharp Print Service Plugin. It's a smoother way to get the job done.

#### **Wireless LAN Connection**

The BP-70C45 works with the 5 GHz band. This ensures minimal radio interference and stable high-speed communications. The MFD also supports Wi-Fi Protected Setup™. This makes it easy to connect the MFD to a secure wireless LAN without having to enter an SSID and security key.

# **All the Needed Finishing Options**

The BP-70C45 meets all common office needs with a variety of finishing options. Its folding unit handles various types of folds without taking up much space—it attaches to the MFD's paper output section. You get seamless output from printing to finishing.

#### \* Originals per minute; when feeding A4 sheets.

#### 10.1-Inch Full-Flat Touchscreen

With a variety of functions accessible via simple, intuitive icons, MFD operation is smooth and easy.

# **On-Screen System Information**

The control panel shows the state of your MFD, displaying current operation and notifications for things like paper, toner, and maintenance.

### **High-Performance DSPF**

The DSPF (duplex single pass feeder) scans both pages of two-sided documents in one pass—in batches of up to 300 sheets. With scanning speeds of up to 280 opm\* (two-sided), the MFD is quick to finish even large jobs. A dedicated business card feeder on the DSPF scans batches of up to 150 cards.

# **Smart Scanning**

Simply tap the Auto Set button and the MFD will automatically determine the optimal resolution, gradation, and compression rate for your scan jobs. It also automatically reorients pages right side up and corrects any skewed sheets.

# **Eco-Friendly Design**

Despite its many functions, this MFD achieves superb energy efficiency. For example, the use of low-temperature-fusing toner results in vastly reduced energy consumption for the MFD.

# **Remote Firmware Updates**

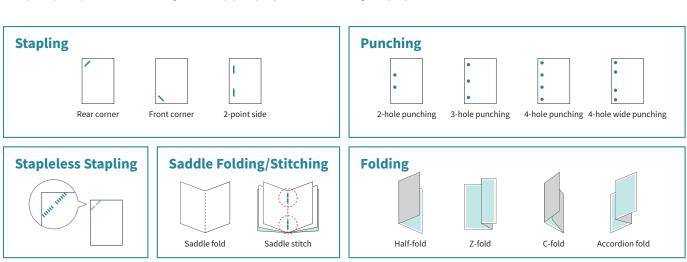
The BP-70C45's firmware can be remotely updated—without the need for service operation—via a firmware update service. That way you're always using the latest system for your MFD.

## PROFESSIONAL-QUALITY IN-LINE FINISHING OPTIONS

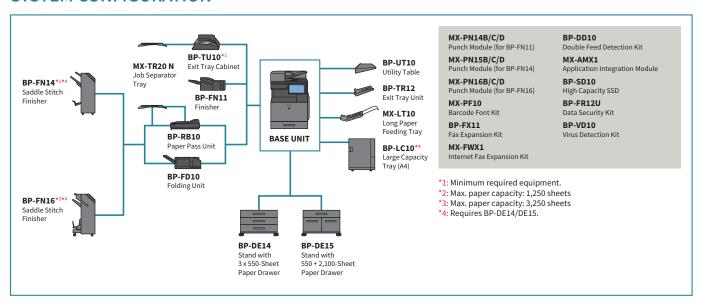
A range of finishing options work to automate time-consuming finishing tasks. Options are available to suit a variety of workplaces and applications.

|                  |                      | BP-FD10<br>Folding Unit | BP-FN11<br>Finisher | BP-FN14<br>Saddle Stitch<br>Finisher | BP-FN14<br>Saddle Stitch<br>Finisher | BP-FN16<br>Saddle Stitch<br>Finisher | BP-FN16<br>Saddle Stitch<br>Finisher |
|------------------|----------------------|-------------------------|---------------------|--------------------------------------|--------------------------------------|--------------------------------------|--------------------------------------|
|                  |                      |                         |                     |                                      | +                                    |                                      | +                                    |
|                  |                      |                         |                     |                                      | BP-FD10<br>Folding Unit              |                                      | BP-FD10<br>Folding Unit              |
| Features         | Stapling             |                         | ✓                   | <b>√</b>                             | ✓                                    | <b>√</b>                             | <b>✓</b>                             |
|                  | Stapleless stapling  |                         | ✓                   |                                      |                                      | ✓                                    | ✓                                    |
|                  | Manual stapling      |                         | ✓                   |                                      |                                      | ✓                                    | ✓                                    |
|                  | Punching*1           |                         | ✓                   | ✓                                    | ✓                                    | ✓                                    | ✓                                    |
|                  | Saddle folding       |                         |                     | ✓                                    | ✓                                    | ✓                                    | ✓                                    |
|                  | Saddle stitching     |                         |                     | ✓                                    | ✓                                    | ✓                                    | ✓                                    |
|                  | Half-folding         | ✓                       |                     |                                      | ✓                                    |                                      | ✓                                    |
|                  | Z-folding            | ✓                       |                     |                                      | ✓                                    |                                      | ✓                                    |
|                  | Z-folding + Stapling |                         |                     |                                      |                                      |                                      | ✓                                    |
|                  | C-folding            | ✓                       |                     |                                      | ✓                                    |                                      | ✓                                    |
|                  | Accordion folding    | ✓                       |                     |                                      | ✓                                    |                                      | ✓                                    |
|                  |                      |                         |                     |                                      |                                      |                                      |                                      |
| Paper capacity*2 | Finisher trays*3     | _                       | 500 sheets          | 1,250 sheets                         | 1,250 sheets                         | 3,250 sheets                         | 3,250 sheets                         |
|                  | Folding unit tray    | 200 sheets              | -                   | -                                    | 100 sheets                           | -                                    | 100 sheets                           |

<sup>\*1:</sup> Requires optional punch module. \*2: A4, 80 g/m². \*3: Max. paper capacity of the finisher including the top tray.



#### SYSTEM CONFIGURATION



## SPECIFICATIONS FOR OPTIONAL EQUIPMENT

#### **MX-TR20 N Job Separator Tray**

| Paper size     | SRA3 to A6*1 |
|----------------|--------------|
| Paper capacity | 100 sheets   |

#### **BP-TR12** Exit Tray Unit

| Paper size     | SRA3 to A6*1 |
|----------------|--------------|
| Paper capacity | 120 sheets   |

#### **BP-FN11 Finisher**

| Paper size        | Non offset             | SRA3 to A6*1                                   |
|-------------------|------------------------|--|
|                   | Offset/staple          | A3 to B5*2                                     |
|                   | Stapleless staple      | A3 to B5*3                                     |
| Paper capacity    | Non offset             | 500 sheets (A4, B5, A5)                        |
|                   |                        | 250 sheets (SRA3, A3W, SRA4, A3, B4, A6*1)     |
|                   | Offset                 | 500 sheets (A4, B5*2), 250 sheets (A3, B4)     |
|                   | Staple                 | 30 sets or 500 sheets (A4, B5*2)               |
|                   |                        | 30 sets or 250 sheets (A3, B4)                 |
|                   | Stapleless staple      | 30 sets  |
| Stapling capacity | Staple                 | 50 sheets (A4, B5*2), 30 sheets (A3, B4)       |
|                   | Stapleless staple      | 10 sheets*4 (A4*2, B5*2), 5 sheets*5 (A3, B4)  |
|                   | Manual staple          | Total paper thickness 4 mm or less (40 sheets) |
| Staple position   | Staple mode            | 3 locations (front, rear, or 2-point stapling) |
|                   | Stapleless staple mode | 1 location (rear)                              |
|                   | Manual staple mode     | 1 location                                     |

#### **BP-FN14 Saddle Stitch Finisher**

| D               | Nam affact                 | CDA2+- ACXI  |
|-----------------|----------------------------|--|
| Paper size      | Non offset                 | SRA3 to A6*1   |
|                 | Offset                     | A3W to A5  |
|                 | Staple                     | A3W to B5  |
| Paper capacity  | Finisher tray (Non offset) | 1,000 sheets (A4*2)                                      |
|                 |                            | 500 sheets (SRA3, A3W, SRA4, A3, B4, A4*1, B5, A5, A6*1) |
|                 | (Offset)                   | 1,000 sheets (A4*2)                                      |
|                 |                            | 500 sheets (A3W, A3, B4, A4*1, B5, A5)                   |
|                 | (Staple)                   | 100 sets or 1,000 sheets (A4*2)                          |
|                 |                            | 50 sets or 500 sheets (A3W, A3, B4, A4*1, B5)            |
|                 | Top tray                   | 250 sheets (A4, B5, A5, A6*1)                            |
|                 |                            | 50 sheets (SRA3, A3W, SRA4, A3, B4)                      |
|                 | Saddle stitch tray         | 7 sets of 11–15 sheets, 10 sets of 6–10 sheets,          |
|                 |                            | 20 sets of 1–5 sheets                                    |
| Stapling capac  | ity                        | 50 sheets (A4, B5), 30 sheets (A3W, A3, B4)              |
| Staple position |                            | 3 locations (front, rear, or 2-point stapling)           |

#### **BP-FN16 Saddle Stitch Finisher**

| Paper size        | Non offset                 | SRA3 to A6*1   |
|-------------------|----------------------------|--|
|                   | Offset/staple              | A3 to B5*2   |
|                   | Stapleless staple          | A3, A4* <sup>2</sup>                                   |
| Paper capacity    | Finisher tray (Non offset) | 3,000 sheets (A4*², B5*²)                              |
|                   |                            | 1,500 sheets (SRA3, A3W, SRA4, A3, B4, A4*1, B5*1, A5) |
|                   |                            | 750 sheets (A6*1)                                      |
|                   | (Offset)                   | 3,000 sheets (A4*3, B5*2)                              |
|                   |                            | 1,500 sheets (A3, B4, A4*1)                            |
|                   | (Staple)                   | 200 sets or 3,000 sheets (A4*2, B5*2)                  |
|                   |                            | 100 sets or 1,500 sheets (A3, B4, A4*1)                |
|                   | (Stapleless staple)        | 200 sets (A4*2), 100 sets (A3)                         |
|                   | Top tray                   | 250 sheets (A4*2, B5*2, A5)                            |
|                   |                            | 125 sheets (SRA3, A3W, SRA4, A3, B4, A4*1, B5*1)       |
|                   | Saddle stitch tray         | 10 sets of 11–20 sheets, 15 sets of 6–10 sheets,       |
|                   |                            | 25 sets of 1–5 sheets                                  |
| Stapling capacity | Staple                     | 65 sheets (A4*2, B5*2), 30 sheets (A3, B4, A4*1)       |
|                   | Stapleless staple          | 10 sheets*4 (A4*2), 5 sheets*5 (A3)                    |
|                   | Manual staple              | Total paper thickness 9 mm or less (65 sheets)         |
| Staple position   | Staple mode                | 3 locations (front, rear, or 2-point stapling)         |
|                   | Stapleless staple mode     | 1 location (rear)                                      |
|                   | Manual staple mode         | 1 location   |

#### **Punch Modules**

| Model r | name         | For BP-FN11 | MX-PN14B*6 | MX-PN14C*7                   | MX-PN14D |
|---------|--------------|-------------|------------|------------------------------|----------|
|         |              | For BP-FN14 | MX-PN15B*6 | MX-PN15C*7                   | MX-PN15D |
|         |              | For BP-FN16 | MX-PN16B*6 | MX-PN16C*7                   | MX-PN16D |
| Numbe   | r of holes   |             | 3          | 2 or 4                       | 4 (wide) |
| Paper v | Paper weight |             | Į.         | 55 to 256 g/m <sup>2</sup> * | 3        |

#### **BP-FD10 Folding Unit**

| Folding mode   |                   | Z-fold, C-fold, Accordion-fold, Half-fold |
|----------------|-------------------|---|
| Paper size     | Z-/Half-fold      | A3, B4, A4*1                              |
|                | C-/Accordion-fold | A3, A4*1                                  |
| Paper capacity | Not folded        | 200 sheets                                |
|                | Folded            | 20 sheets*9                               |
|                |                   |   |

#### **BP-DE14** Stand with 3 x 550-Sheet Paper Drawer

| Paper size     | Upper/middle/lower tray | SRA3 to A5*1    |
|----------------|-------------------------|-----------------|
| Paper capacity | Upper/middle/lower tray | 550 sheets each |

#### BP-DE15 Stand with 550 + 2,100-Sheet Paper Drawer

| Paper size     | Upper tray       | SRA3 to A5*1 |
|----------------|------------------|--------------|
|                | Lower right tray | A4*2, B5*2   |
|                | Lower left tray  | A4*2         |
| Paper capacity | Upper tray       | 550 sheets   |
|                | Lower right tray | 900 sheets   |
|                | Lower left tray  | 1,200 sheets |

#### **BP-LC10** Large Capacity Tray

| Paper size     | A4*2, B5*2   |
|----------------|--------------|
| Paper capacity | 3,000 sheets |

#### **MX-LT10** Long Paper Feeding Tray

| Paper size     | Width  | 90 to 320 mm    |
|----------------|--------|-----------------|
|                | Length | 458 to 1,300 mm |
| Paper capacity |        | 1 sheet         |

Note: All specifications relating to paper capacity refer to 80 g/m² paper.

\*1: Short-edge feeding. \*2: Long-edge feeding. \*3: Long-edge feeding for A4 and B5 paper. \*4: Guaranteed stapleable weight is up to 64 g/m² (8 sheets up to 81.4 g/m² and 6 sheets up to 105 g/m²). \*5: Guaranteed stapleable weight is up to 64 g/m² (4 sheets up to 81.4 g/m² and 3 sheets up to 105 g/m²). \*6: Accepts North American paper sizes. \*7: Accepts ISO-standard paper sizes. \*8: Guaranteed punchable weight is 60 to 128 g/m². \*9: When used with a finisher, 30 Z- or half-folded sheets (A3 and B4). These sheets are ejected from the finisher.

#### **SPECIFICATIONS**

#### General

Desktop Type **Engine speed** A4\*1: Max. 45 ppm A3: Max. 21 ppm

SRA3: Max. 19 ppm

Control panel display 10.1-inch colour LCD touchscreen

Max. SRA3, min. A6\*2 Paper size Paper capacity Standard: 650 sheets (80 g/m<sup>2</sup>)

(550-sheet tray and 100-sheet bypass tray)

Maximum: 6,300 sheets

(650 sheets & optional 550 + 2,100-sheet tray and 3,000-sheet tray)

Tray: 60 g/m2 to 300 g/m2 Bypass tray: 55 g/m<sup>2</sup> to 300 g/m<sup>2</sup>

Warm-up time\*3 16 sec.\*

Standard: 5 GB (copy/print shared) 256 GB SSD\*5 Memory

Option: 512 GB\*

Power requirements Rated local AC voltage ±10%, 50/60 Hz Power consumption Max. 1.84 kW (220 V to 240 V)

Dimensions (W x D x H)\*7 609 x 662 x 860 mm

85 kg Weight (approx.)

#### Copier

Paper weight

Original paper size Max. A3 First copy time\*8 Colour: 6.5 sec. B/W: 4.6 sec. Continuous copy Max. 9,999 copies

Resolution

Scan (colour): 600 x 600 dpi Scan (B/W): 600 x 600 dpi, 600 x 400 dpi, 600 x 300 dpi\*9

Print (colour): 600 x 600 dpi, 9,600 (equivalent) x 600 dpi

(depending on copy mode)

Print (B/W): 1,200 x 1,200 dpi, 600 x 600 dpi,

9,600 (equivalent) x 600 dpi (depending on copy mode)

Gradation Equivalent to 256 levels

25% to 400% (25% to 200% using DSPF) in 1% increments Zoom range

Preset copy ratios Metric: 10 ratios (5R/5E), inch: 8 ratios (4R/4E)

#### Scanner

Scan method Push scan (via control panel)

Pull scan (TWAIN-compliant application) Scan speed\*10 One-sided: Max. 140 originals/min. (colour & B/W) Two-sided: Max. 280 originals/min. Resolution Push scan: 100, 150, 200, 300, 400, 600 dpi Pull scan: 75, 100, 150, 200, 300, 400, 600 dpi

50 dpi to 9,600 dpi via user setting\*11

File formats TIFF, PDF, PDF/A-1a, PDF/A-1b, encrypted PDF, XPS, compact PDF\*12, JPEG\*12, searchable PDF, OOXML

(pptx, xlsx, docx), text (TXT [UTF-8]), rich text (RTF) Scan destinations Scan to email/desktop\*13/FTP server/network folder (SMB)/

USB drive/local drive

Long-edge feeding.

Only short-edge feeding can be used with A6 paper.

In a standard measurement environment. May vary depending on operating conditions and

When starting the MFD via the power button. 27 seconds when starting via the main power switch

Storage capacity depends on procurement and sourcing status

Replacing the standard-equipped SSD with the optional BP-SD10 increases storage capacity to 512 GB. \*6: Including protuberances.
Long-edge feeding of A4 sheets from 1st paper tray, using document glass, without Auto Colour

Selection and Auto Colour mode, MFD in fully ready condition. May vary depending on operating conditions and environment.

 '9: Not available when using document glass.
 \*10: Based on Sharp's A4 standard chart, using document feeder and long-edge feeding. Using factory default settings with Auto Colour Selection off. Scan speed will vary depending on the type of document and the scan settings.

\*11: Resolution will vary depending on the size of the scanned area. \*12: Colour/greyscale only.

\*13: Requires Network Scanner Tool Lite.
\*14: Storage capacity will vary depending on the type of document and the scan settings.

\*15: Some features require optional equipment.

\*16: Based on Sharp's standard chart with approx. 700 characters (A4 long-edge feeding) at standard resolution in Super G3 mode, 33,600 bps, JBIG compression.

#### Document Filing

**Document filing** Main and custom folders: 20,000 pages or 3,000 files capacity\*14 Quick file folder: 10,000 pages or 1,000 files

Stored jobs\*15 Copy, print, scan, fax

Storage folders Quick file folder, main folder, custom folder

(max. 1,000 folders)

#### Printer

Resolution 1,200 x 1,200 dpi, 600 x 600 dpi, 9,600 (equivalent) x 600 dpi

USB 2.0 (host, high-speed), USB 3.0 (host, super speed), Interface

10Base-T/100Base-TX/1000Base-T. wireless LAN (IEEE 802.11 a/b/g/n/ac)

Supported OS Windows Server 2012, Windows Server 2012 R2, Windows Server 2016, Windows Server 2019,

> Windows Server 2022, Windows 8.1, Windows 10, Windows 11,  $\mathsf{Mac}\;\mathsf{OS}\;\mathsf{10.10}, \mathsf{10.11}, \mathsf{10.12}, \mathsf{10.13}, \mathsf{10.14}, \mathsf{10.15}, \mathsf{11}, \mathsf{12}, \mathsf{13}$

Network protocols TCP/IP

**Printing protocols** LPR, Raw TCP (port 9100), POP3 (email printing), HTTP, FTP for downloading print files, IPP, IPP Everywhere, SMB,

WSD

PDI PCL 6 emulation, Adobe PostScript 3

Available fonts 80 fonts for PCL, 139 fonts for Adobe PostScript 3

#### Facsimile (requires optional BP-FX11)

Compression method MH/MR/MMR/JBIG Communication protocol Super G3/G3 Less than 3 seconds\*16 Transmission time

33,600 bps to 2,400 bps with automatic fallback Modem speed

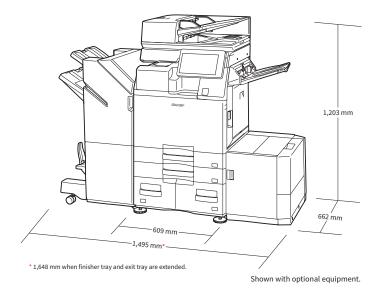
Transmission resolution From Standard (203.2 x 97.8 dpi) to

Ultra Fine (406.4 x 391 dpi) Recording size A3 to A5

Memory 4 GB (built-in) Greyscale levels Equivalent to 256 levels

Design and specifications are subject to change without prior notice.
 Microsoft Teams, Windows, and Windows Server are trademarks of the Microsoft group of

companies. AirPrint and Mac are trademarks of Apple Inc., registered in the US and other countries. Wi-Fi Protected Setup is a trademark of Wi-Fi Alliance®. PCL is a registered trademark of Hewlett-Packard Company. Adobe and PostScript are either registered trademarks of Adobe in the US and/or other countries. All other brand names and product names may be trademarks or registered trademarks of their respective owners.



Distributed by:

#### **SHARP CORPORATION OF AUSTRALIA PTY LTD**

ABN 40 003 039 405 P.O. Box 84, Macquarie Park, NSW 2113 Tel: 1300 135 022

www.sharp.net.au

